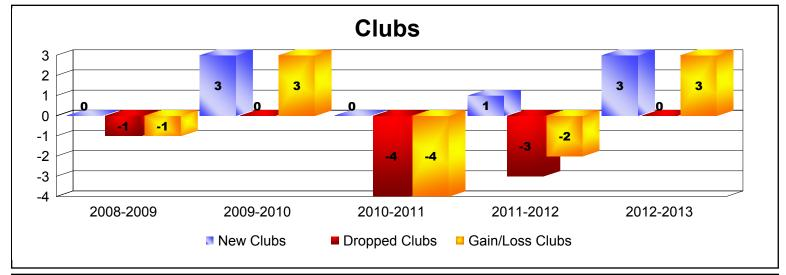
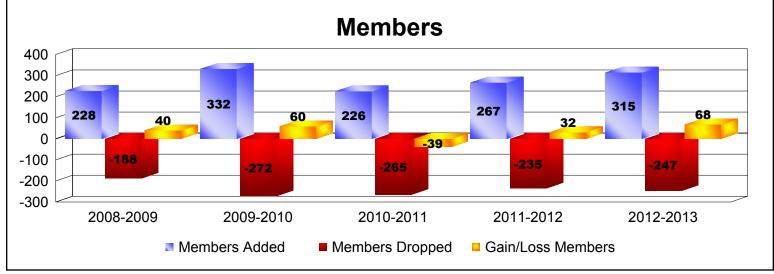
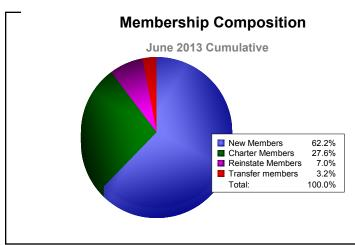
District LC 5

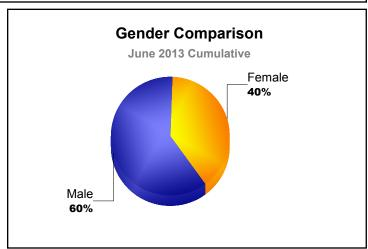
As of June 2013 Cumulative

Year	New Clubs	Dropped Clubs	Gain/ Loss Clubs	New Members	Charter Members	Reinstate Members	Transfer Members	Total Member Added	Total Members Dropped	Gain/ Loss Members
2008-2009	0	-1	-1	205	0	13	10	228	-188	40
2009-2010	3	0	3	217	88	14	13	332	-272	60
2010-2011	0	-4	-4	210	1	12	3	226	-265	-39
2011-2012	1	-3	-2	224	25	10	8	267	-235	32
2012-2013	3	0	3	196	87	22	10	315	-247	68
Average	1	-2	0	210	40	14	9	274	-241	32









MBR0065 Page 1 of 1 9/12/2013 11:21:50AM